
Helicity, Topology and Kelvin Waves in Quantum Turbulence



Marc Brachet LPS/ENS

Summer School Cargèse, Corsica 26th July -5th August 2016 ADVANCES IN GEOPHYSICAL AND ASTROPHYSICAL TURBULENCE

Work done in collaboration with

- Pablo Mininni
- Patricio Di Leoni



2 Main results for Gross-Pitaevskii Superfluids:

- Detecting Kelvin Waves using spatiotemporal spectrum
- Helicity and Kelvin Waves in reconnecting quantum knots
- PHYSICAL REVIEW A 92, 063632 (2015)

• arXiv:1602.06880

Detecting Kelvin Waves using spatiotemporal spectrum

- Main results:
- Space-time resolved spectra allow to find needles in haystacks : Kelvin waves in spatial spectrum
- A practical method to quantify their presence

GPE, Madelung and quantum vortices

$$i\hbar\frac{\partial\psi}{\partial t} = -\frac{\hbar^2}{2m}\nabla^2\psi + g|\psi|^2\psi,$$

$$\begin{split} \psi(\mathbf{r},t) &= \sqrt{\frac{\rho(\mathbf{r},t)}{m}} e^{im\phi(\mathbf{r},t)/\hbar}, \\ \mathbf{v} &= \nabla \phi, \end{split}$$

$$\frac{\partial \rho}{\partial t} + \nabla \cdot (\rho \mathbf{v}) = 0,$$
$$\frac{\partial \mathbf{v}}{\partial t} + \mathbf{v} \cdot \nabla \mathbf{v} = -\frac{g}{m^2} \nabla \rho + \frac{\hbar^2}{2m^2} \nabla \left(\frac{\nabla^2 \sqrt{\rho}}{\sqrt{\rho}}\right).$$

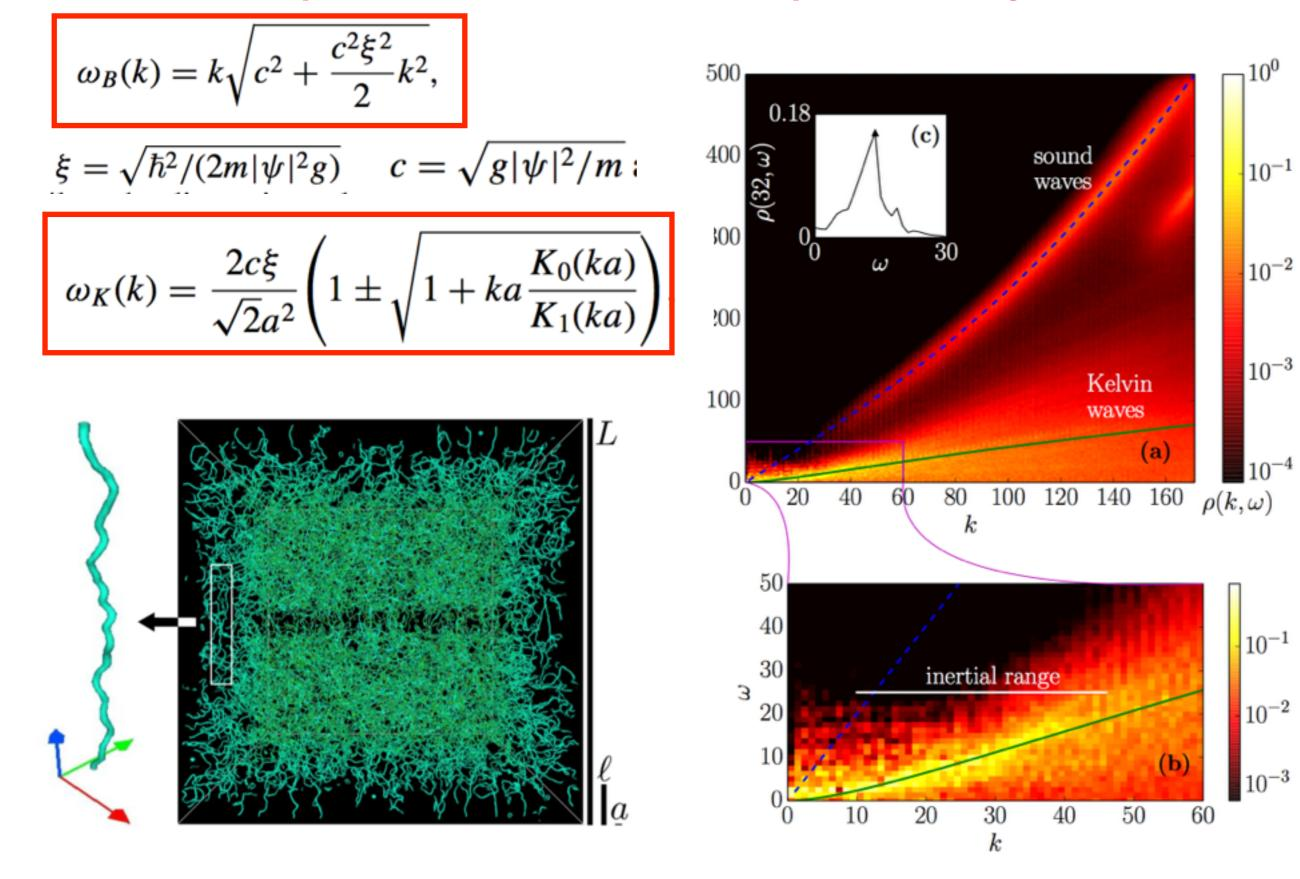
$$\Gamma = \oint_C \mathbf{v}(\ell) \, d\ell = 4\pi\alpha, \qquad \qquad \alpha = \hbar/(2m).$$

$$\boldsymbol{\omega}(\mathbf{r}) = \Gamma \int \mathrm{d}s \frac{\mathrm{d}\mathbf{r}'}{\mathrm{d}s} \delta^{(3)}(\mathbf{r} - \mathbf{r}'(s)),$$

Spatiotemporal spectra

- Finding Kelvin waves in the energy spectra is like looking for needles in a haystack...
- Instantaneous flow visualization is insufficient to identify and extract all the waves in a turbulent flow.
- To quantify their amplitudes as a function of frequency and wave number : calculate space-time resolved spectra.

Space-time resolved Mass spectrum, Taylor Green



Helicity and Kelvin Waves in reconnecting quantum knots

Main results

- Helicity can be directly computed from the GPE 3D complex wave function field using our new regularization method
- Conservation or non-conservation of quantum helicity is an open problem involving not only topological changes, but also excitation (and decay) of Kelvin waves

Helicity in quantum flows

$$\Gamma = \oint_C \mathbf{v}(\ell) \, d\ell = 4\pi\alpha, \qquad \qquad \alpha = \hbar/(2m).$$

 $egin{aligned} oldsymbol{\omega}(\mathbf{r}) &= \Gamma \int \mathrm{d}s rac{\mathrm{d}\mathbf{r}'}{\mathrm{d}s} \delta^{(3)}(\mathbf{r}-\mathbf{r}'(s)), \ \mathbf{v} &= rac{\mathcal{P}}{n}, \qquad \mathcal{P}_j = 2lpha rac{\overline{\Psi} \partial_j \Psi - \Psi \partial_j \overline{\Psi}}{2i} \ n &= \Psi \Psi, \end{aligned}$

$$\mathbf{v} = \frac{\alpha}{i} \left(\frac{\nabla \Psi}{\Psi} - \frac{\nabla \bar{\Psi}}{\bar{\Psi}} \right)$$

Singularity of v

(notice that these definitions are analogous to those derived via the Madelung transformation $\Psi = \sqrt{n}e^{i\phi}$, where the velocity is given by $\mathbf{v} = 2\alpha \nabla \phi$). At a distance $r \to 0$ from a straight vortex line these quantities are known [27] to behave as $n \sim r^2$ and $\mathbf{v} = 2\alpha \mathbf{e}_{\theta}/r$ where \mathbf{e}_{θ} is the azimuthal unit vector and r the radial distance in a cylindrical coordinate system ($\mathbf{e}_r, \mathbf{e}_{\theta}, \mathbf{e}_z$) having its origin on the straight vortex line. Thus, the velocity \mathbf{v} has an r^{-1} singularity perpendicular to the vortex line.

Need to regularize v

Therefore, as the vorticity (see Eq.(2)) also has a singularity *parallel* to those lines, the standard definition of helicity

$$\mathcal{H} = \int d\mathbf{r} \,\boldsymbol{\omega}(\mathbf{r}) \cdot \mathbf{v}(\mathbf{r}), \qquad (6)$$

is not well behaved, as it involves the product of two singular distributions. The idea of the *regularized* helicity is to replace in Eq. (6) the field \mathbf{v} by a regularized smooth field \mathbf{v}_{reg} having no divergences perpendicular to the line, and the same regular behavior as \mathbf{v} parallel to the line.

$$\mathbf{v} = \frac{\alpha}{i} \left(\frac{\nabla \Psi}{\Psi} - \frac{\nabla \bar{\Psi}}{\bar{\Psi}} \right)$$

Along the line: 0/0

Idea: use L'Hôpital's rule

Definition of regular v

$$v_{\parallel} = \frac{2\alpha}{2i} \frac{\mathcal{W}_{j} \left[(\partial_{j} \partial_{l} \Psi) \partial_{l}(\overline{\Psi})) - (\partial_{j} \partial_{l} \overline{\Psi}) \partial_{l}(\Psi)) \right]}{\sqrt{\mathcal{W}_{l} \mathcal{W}_{l}} (\partial_{m} \Psi) (\partial_{m} \overline{\Psi})}$$

where

$$\mathcal{W}_j = \epsilon_{jkl} \partial_k \mathcal{P}_l = \frac{2\alpha}{i} \epsilon_{jkl} \partial_k \overline{\Psi} \partial_l \Psi$$
 (7)

is a smooth field oriented along the vortex line. Then, we can define the regularized helicity

$$\mathcal{H} = \int d\mathbf{r} \,\boldsymbol{\omega}(\mathbf{r}) \cdot \mathbf{v}_{\text{reg}}(\mathbf{r})$$
(8)

with $\mathbf{v}_{\text{reg}} = v_{\parallel} \mathcal{W} / \sqrt{\mathcal{W}_j \mathcal{W}_j}$. We show next how this regularized helicity still holds the geometrical interpretations valid for the standard one.

Relation with writhe. For and isolated structure, helicity can be decomposed into twist (loosely speaking, the total number of helical turns a ribbon does), and writhe (the "coiling" of the structure). Let's start by analyzing the relation between the regularized helicity and the writhe. For a single curve, the writhe Wr is, by definition [28], given by the expression

$$Wr = \frac{1}{4\pi} \frac{\int \int (\mathrm{d}\mathbf{r} \times \mathrm{d}\mathbf{r}_1) \cdot (\mathbf{r} - \mathbf{r}_1)}{|(\mathbf{r} - \mathbf{r}_1)|^3}.$$
 (9)

It is easy to see that if one uses a velocity field $\mathbf{V}(\mathbf{r})$ given by the Biot-Savart law

$$\mathbf{V}(\mathbf{r}) = \frac{\Gamma}{4\pi} \frac{\int d\mathbf{r}_1 \times (\mathbf{r} - \mathbf{r}_1)}{|(\mathbf{r} - \mathbf{r}_1)|^3},\tag{10}$$

where \mathbf{r}_1 corresponds to the position of the vortex lines, and the vorticity as defined in Eq. (2), then helicity \mathcal{H} is given by

$$\begin{aligned} \mathcal{H} &= \int \mathbf{V}(\mathbf{r}) \cdot \boldsymbol{\omega}(\mathbf{r}) \mathrm{d}V = \Gamma \int \mathbf{V}(\mathbf{r}) \cdot \mathrm{d}\mathbf{r}, \\ &= \frac{\Gamma^2}{4\pi} \frac{\int \int \mathrm{d}\mathbf{r} \cdot (\mathrm{d}\mathbf{r}_1 \times (\mathbf{r} - \mathbf{r}_1))}{|(\mathbf{r} - \mathbf{r}_1)|^3}. \end{aligned}$$

From the identity $(\mathbf{a} \times \mathbf{b}) \cdot \mathbf{c} = \mathbf{a} \cdot (\mathbf{b} \times \mathbf{c})$ one finds that in this simple case (for a *single* line)

$$\mathcal{H} = \Gamma^2 W r$$

Regularized helicity defined as the twist of constant phase ribbon. First we recall that the twist Twof a ribbon (defined by *both* a curve $\mathbf{r}(\mathbf{s})$, and a vector $\mathbf{U}(s)$ perpendicular to the curve) is defined by the integral over the curve

$$Tw = \frac{1}{2\pi} \int \left(\frac{d\mathbf{U}}{\mathrm{d}s} \times \mathbf{U} \right) \cdot \frac{d\mathbf{r}}{\mathrm{d}s} \mathrm{d}s. \tag{11}$$

One can further show that [6]

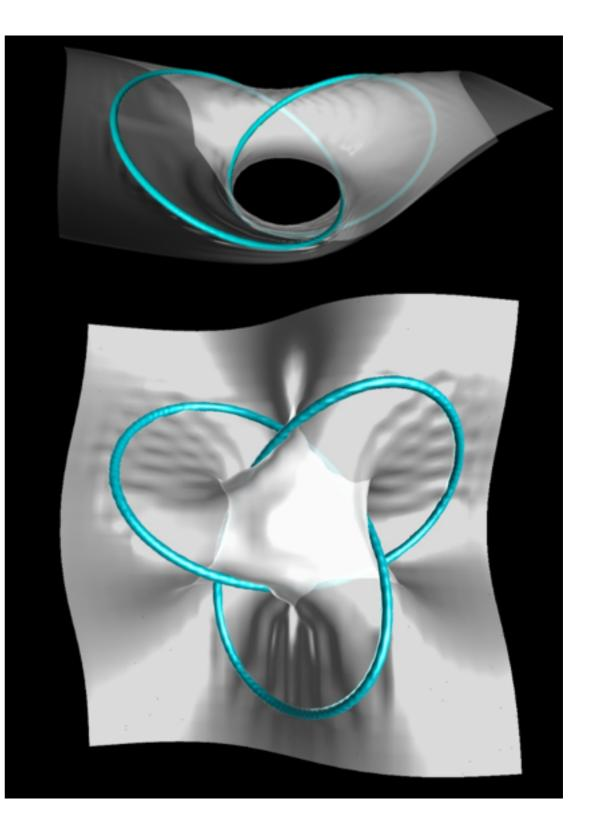
$$Tw = N + \frac{1}{2\pi} \int \tau(s) \mathrm{d}s,\tag{12}$$

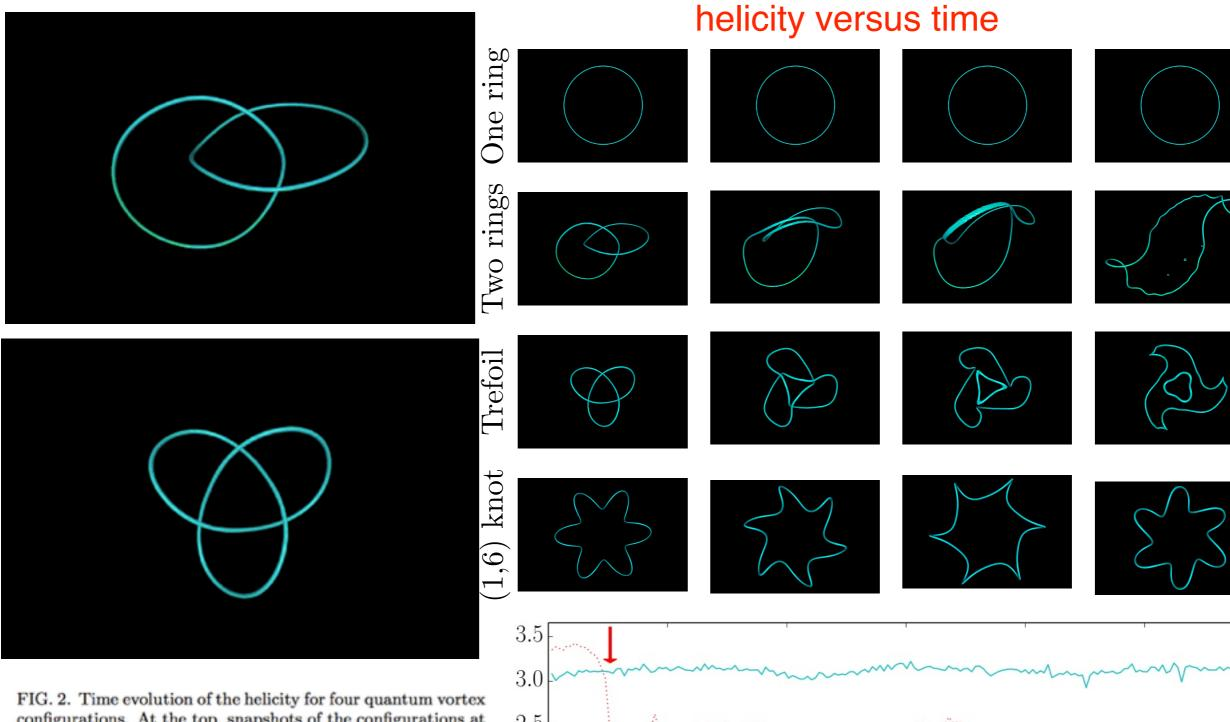
where τ is the torsion, and N the number of turns round the curve of **U** in the Frenet-Serret frame (see *Methods*). The regularized helicity can be presented in a purely geometrical way. Under the GPE, constant phase surfaces will intersect on the vortex lines. Now consider a line at a close distance of the vortex line and lying on a constant phase surface (note that we could construct an equivalent line in the classical Biot-Savart case by requiring the line to be perpendicular to the velocity field). The vortex line and the constant phase line defines a ribbon. Now, using Eqs. (2), (7) and (11) we can see that

$$\mathcal{H} = \Gamma^2 \, Tw.$$

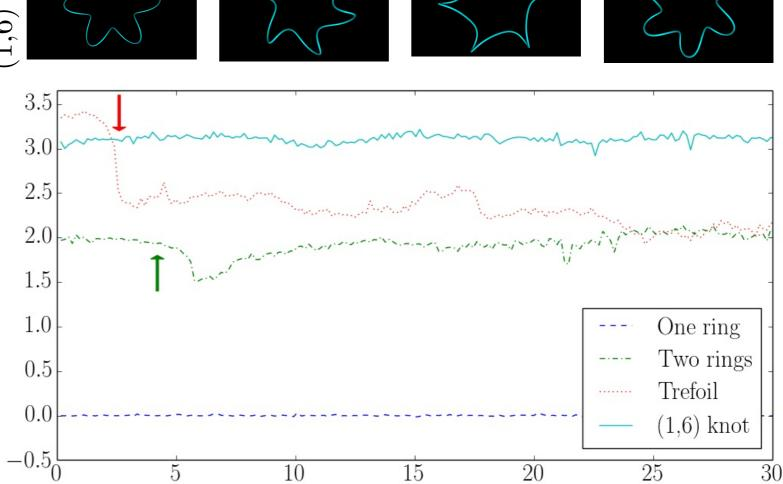
Constant phase surfaces : 2 linked rings and trefoil knot

FIG. 1. Renderings of the surface of zero phase for two knots in a quantum fluid. Top: two linked rings, note the surface has one hole. Bottom: trefoil knot, with three holes. The number of holes is associated to the number of turns the vector that lies on the surface perpendicular to the vortex lines does as it moves along the curve.

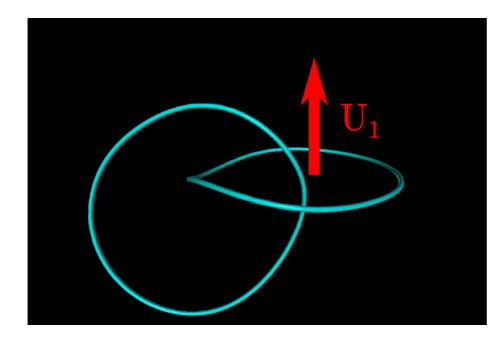


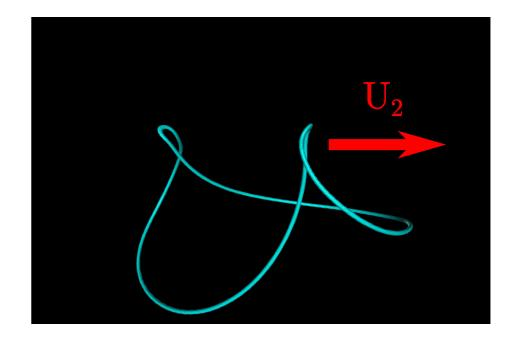


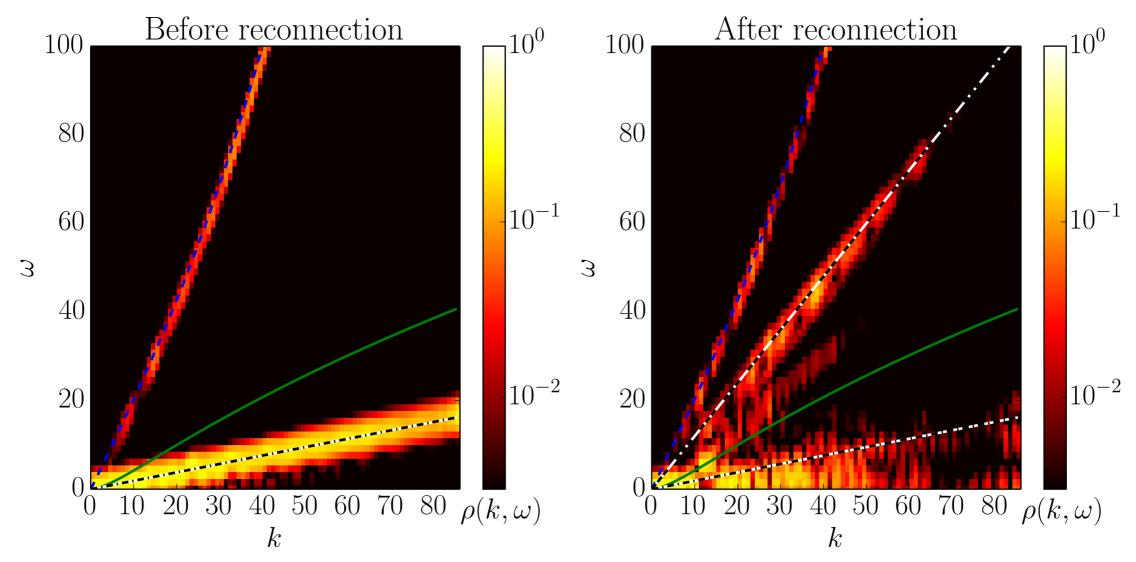
rIG. 2. Time evolution of the hencity for four quantum vortex configurations. At the top, snapshots of the configurations at different times are shown. The single ring only moves at constant speed. The two rings and the trefoil reconnect at times marked by the vertical arrows. When reconnection takes place between two anti-parallel vortex lines (as in the two rings), helicity does not change. In the trefoil reconnection takes place simultaneously at three points and helicity changes abruptly at the time indicated by the red arrow; later it decays slowly to its final value. The (1,6)-torus knot deforms without reconnecting, and its helicity does not change.



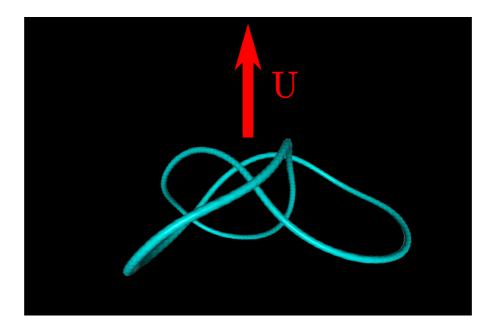
2 linked rings

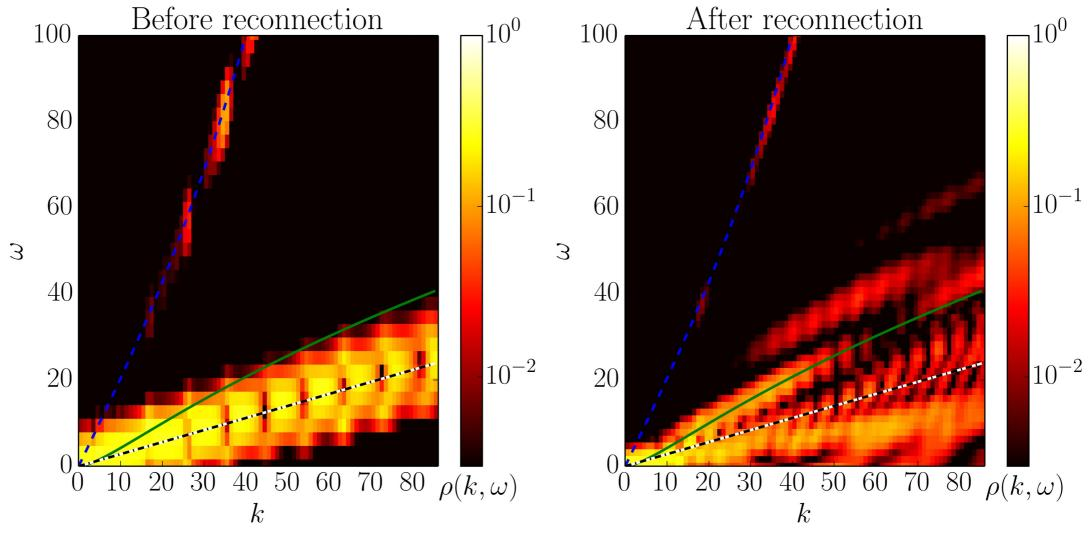







Trefoil knot





The helicity of this ABC superflow is 450 000 quanta



Time-evolution of ABC superflow helicity

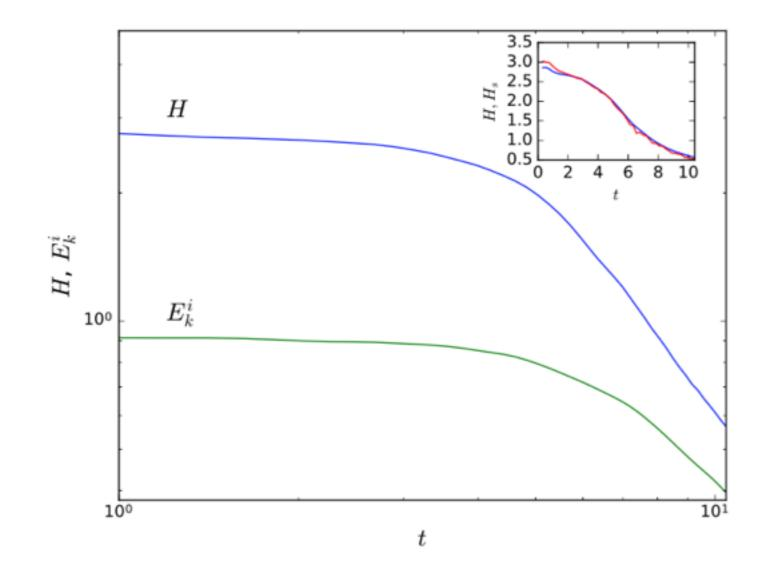
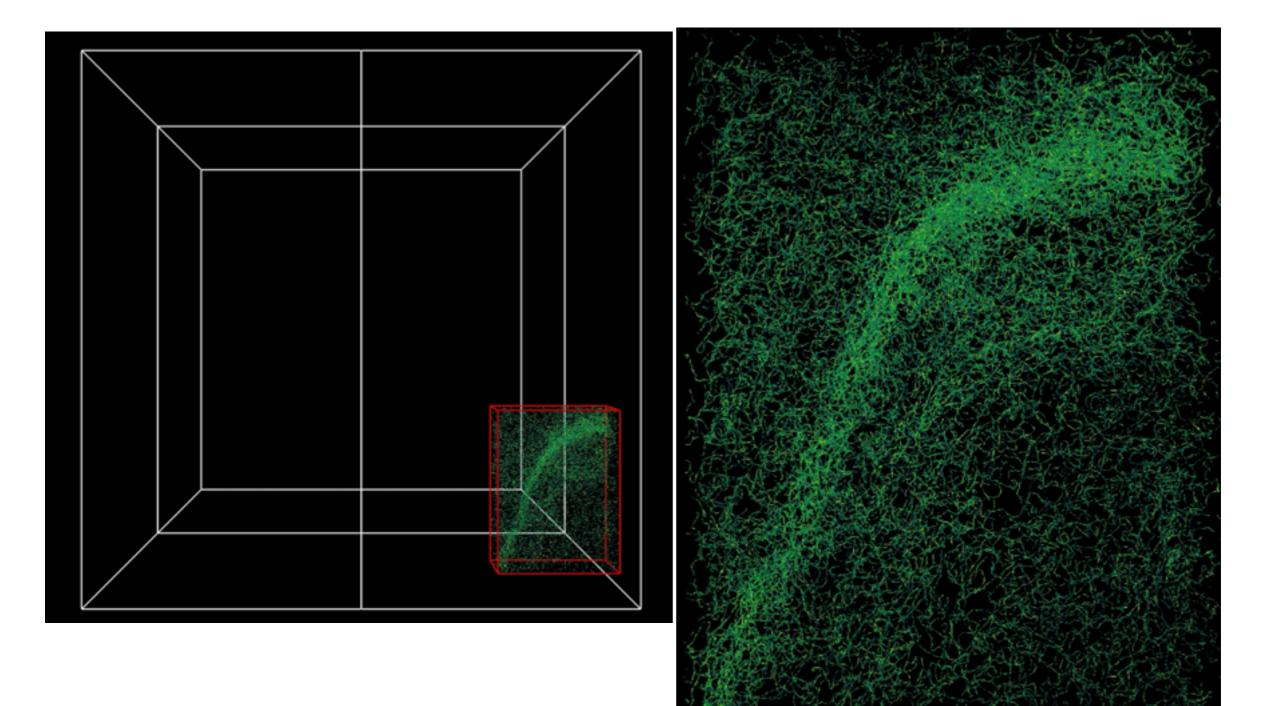


FIG. 1. Time evolution of the incompressible kinetic energy E_k^i and the regularized helicity H. Inset: evolution of the regularized helicity H and of the non-regularized helicity H_s , both values coincide, but the regularized one is less noisy.

Quantum tornados?



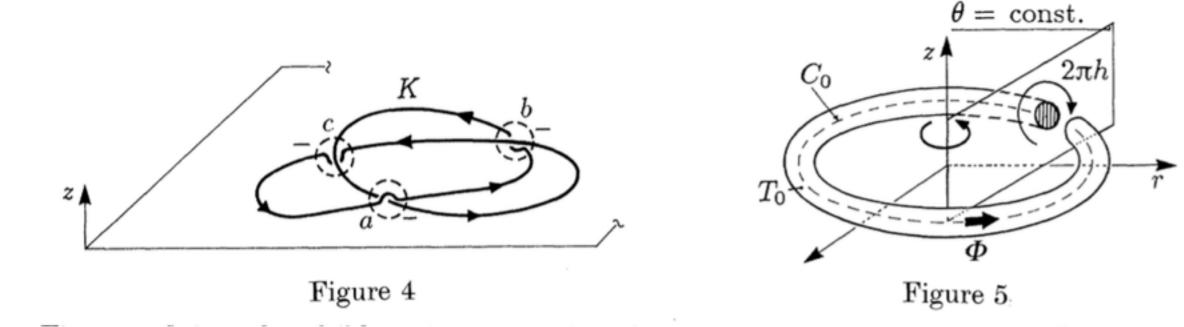
Link with classical vortex tubes

Helicity and the Călugăreanu invariant[†]

BY H. K. MOFFATT AND RENZO L. RICCA[‡]

Department of Applied Mathematics and Theoretical Physics, Silver Street, Cambridge CB3 9EW, U.K.

Helicity and the Călugăreanu invariant



Link with classical vortex tubes

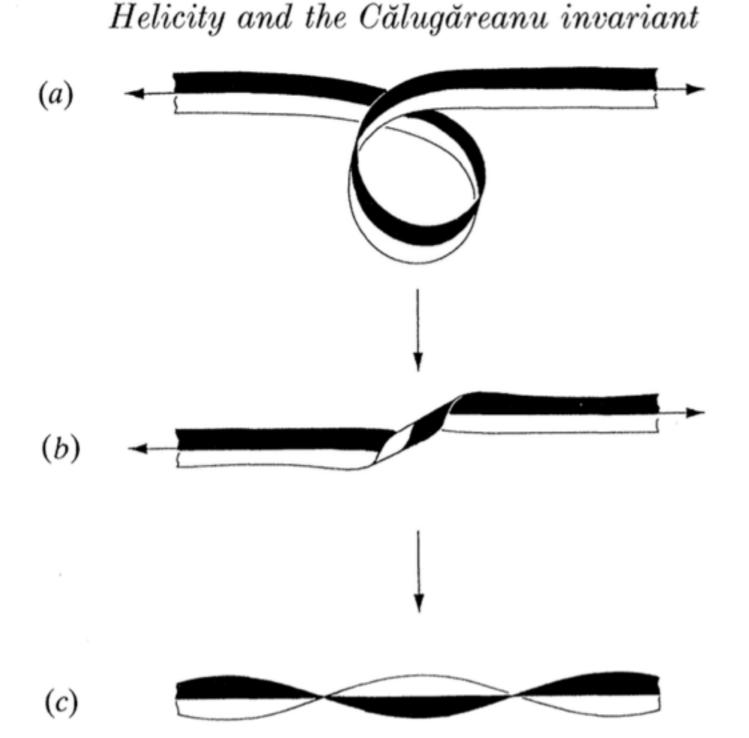
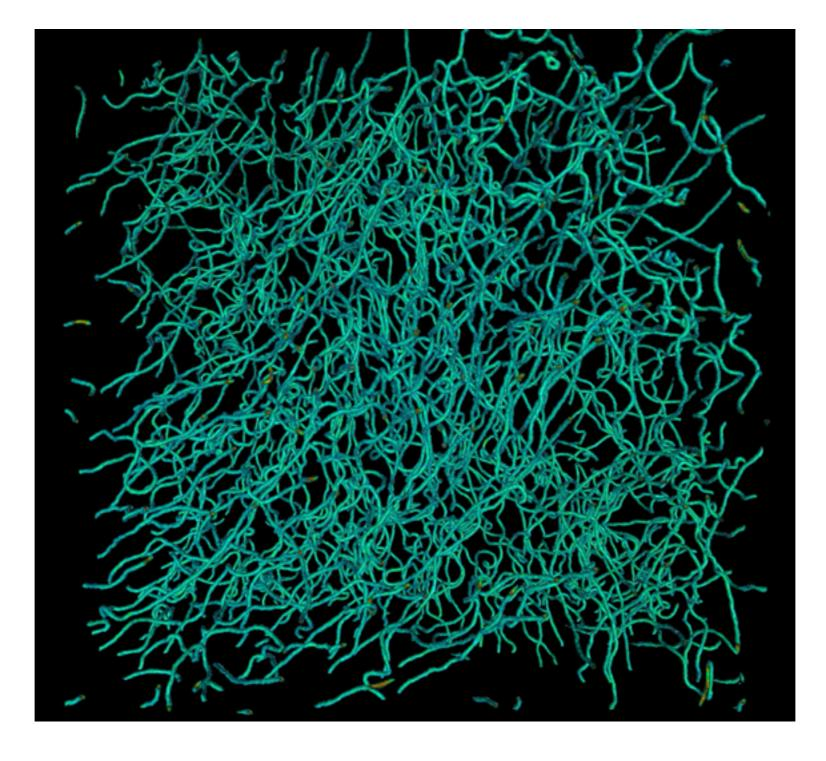


Figure 12. (a) Writhe, (b) torsion and (c) twist contributions of a ribbon to the Călugăreanu invariant. If a coiled ribbon is stretched so that its centre-line becomes straight, then the initial torsion of the centre-line is converted to the final twist of the ribbon about its centre-line.

Conclusion

- Space-time resolved spectra allow to detect and quantify Kelvin Waves
- Regularized helicity is directly computable from 3D complex wave function field, which is very useful for e.g. the study large-scale helical ABC quantum flows
- Conservation or non-conservation of quantum helicity is an open problem involving not only topological changes but also excitation (and decay) of Kelvin waves
- Much remains to be understood!



Thank you!